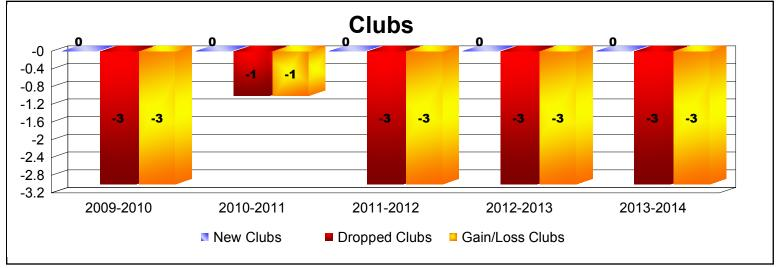
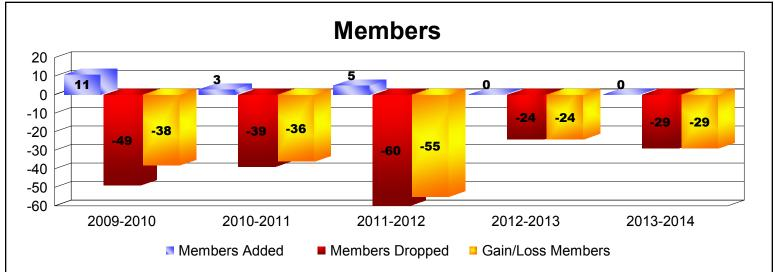
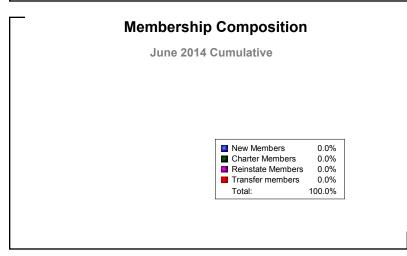

Disbanded DistrictsAs of June 2014 Cumulative

Year	New Clubs	Dropped Clubs	Gain/ Loss Clubs	New Members	Charter Members	Reinstate Members	Transfer Members	Total Member Added	Total Members Dropped	Gain/ Loss Members
2009-2010	0	-3	-3	10	0	0	1	11	-49	-38
2010-2011	0	-1	-1	3	0	0	0	3	-39	-36
2011-2012	0	-3	-3	2	0	1	2	5	-60	-55
2012-2013	0	-3	-3	0	0	0	0	0	-24	-24
2013-2014	0	-3	-3	0	0	0	0	0	-29	-29
Average	0	-3	-3	3	0	0	1	4	-40	-36









MBR0065 Page 1 of 1 9/2/2014 12:31:13PM